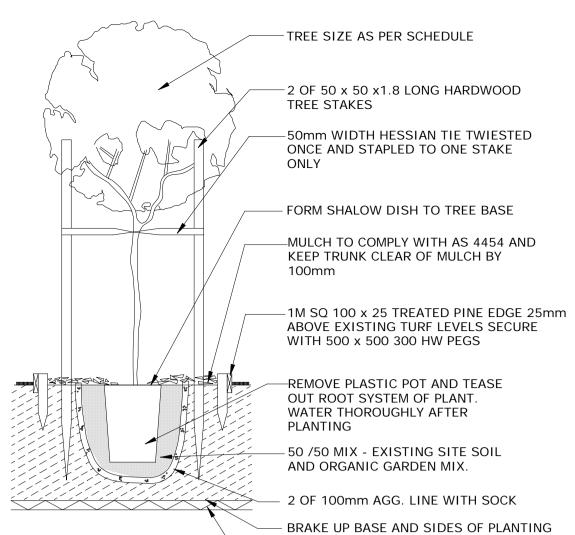


CONCEPT LANDSCAPE PLAN Scale 1 :100

PLANT SCHEDULE

Key	Genus Species	Common Name	Pot Size	Quantity	Height 'M'	Width 'M'	Comments
Shrubs							
As	Acemena Smitthi	Lilli Pilli	200mm	8	2 - 3	1.0	Requires trimming to maintain shape and hieght
Dc	Dianella Caerulea	Flax Lily	150mm	20	0.6	0.6	
Мр	Murraya Peniculatta	Orange Jesmine	200mm	8	3	1	Requires trimming to maintain shape and hieght
Trees							
Lc	Lagerstroemia Indica	Crape Myrtle	45 L	1	3-6	3	
Cg	Cratapetalum Gumminferum	Christmas Bush	45 L	1	3-5	3	

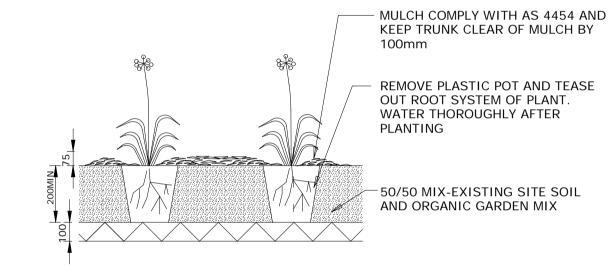


STREET TREE PLANTING DETAINATE SUB-SOIL TO 150mm

—CONSOLIDATED SUB-SOIL

NOTES:

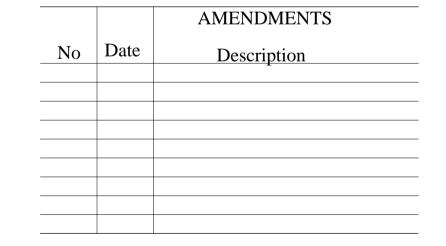
- Planting holes should be dug to the same depth as the pots and twice the width roughen sides of hole.
- 2. Plants should be removed from pots and placed in holes and back fill
- 3. Finish planting level is to be the same level as in original pot. Tamp down lightly and water to fill planting hole.
- 4. Continue to water and keep soil moist for at least two weeks.
- 5. Terracotum Fertilizer in base. Always use the recomended amount as specified by the supplier



GARDEN BED PLANTING DETAIL

Scale 1:20

- 1. Planting holes should be dug to the same depth as the pots and twice the width
- roughen sides of hole.
- 2. Plants should be removed from pots and placed in holes and back filled.
- 3. Finished planting level is to be the same level as in original pot. Tamp down lightly and water to fill planting hole.
- 4. Continue to water and keep soil moist for at least two weeks.



P. Chrysostomou No 12 Tallawalla street Beverly Hills 2209 N.S.W.

Tel (02) 9554-9374

Mr & Mrs Sotirios & Maria Panagakis No 87 Oak Drive

Georges Hall NSW 2198

Job

Proposed Alterations & Additions No 87 Oak Drive

Georges Hall NSW 2198

Drawn P. Chrysostomou Design

P. Chrysostomou CONCEP Checked P. Chrysostomou LANDSCAPE December 2021 PLAN as shown